



Directivity

Why?

Front to somewhere else ratios


Distance factor

Polar diagram etc.

Diffuse field

Interference tube

- For a directional microphone, the level depends on the ...
 - ... **direction** of the sound incidence
 - ... frequency



Ref: Jörg Wuttke



Why?

Front to somewhere else ratios

Distance factor

Polar diagram etc.

Diffuse field

Interference tube

- Why directional microphones?
 - Avoid crosstalk (leakage) from undesired sound sources
 - Reduce level of reverb and room noise (diffuse field)
 - Increase "reach" = acceptable distance between microphone and sound source
 - Apply level difference stereophony
 - Create proximity effect



Why?

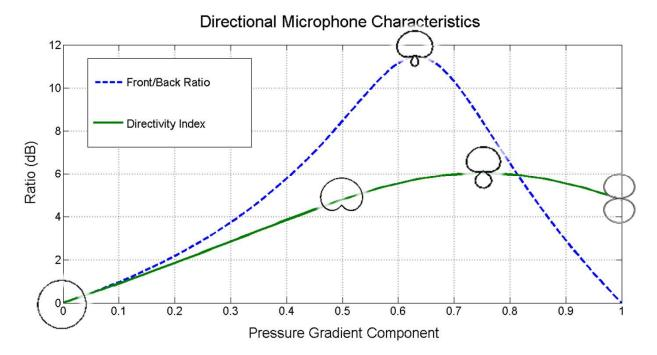
Front to somewhere else ratios

Distance factor

Polar diagram etc.

Diffuse field

Interference tube





Directivity

Why?

Front to somewhere else ratios

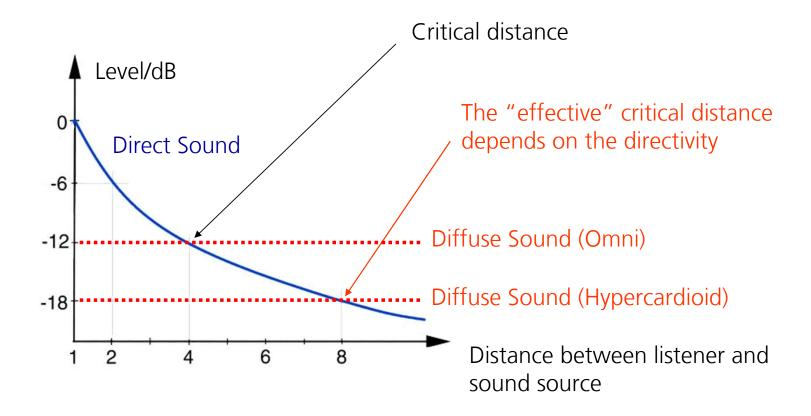
Distance factor

Polar diagram etc.

Diffuse field

Interference tube

Direct sound/ Diffuse sound





Directivity

Why?

Front to somewhere else ratios


Distance factor

Polar diagram etc.

Diffuse field

Interference tube

• Distance factor





Directivity

Why?

Front to somewhere else ratios

Distance factor

Polar diagram etc.

Diffuse field

Interference tube

Distance factor





Directivity

Why

Front to somewhere else ratios

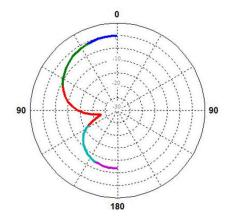
Distance factor

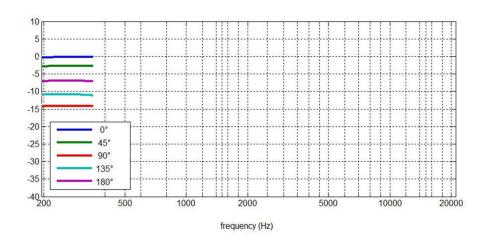
Polar diagram etc.

Diffuse field

Interference tube

Polar pattern vs. directional frequency response curves







Directivity

Why

Front to somewhere else ratios

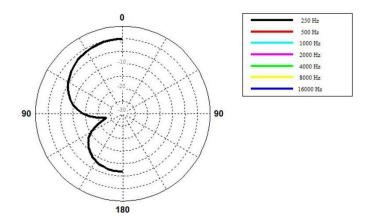
Distance factor

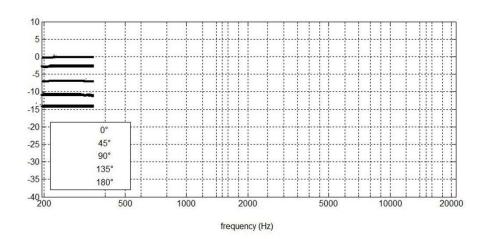
Polar diagram etc.

Diffuse field

Interference tube

Polar pattern vs. directional frequency response curves







Directivity

Why?

Front to somewhere else ratios

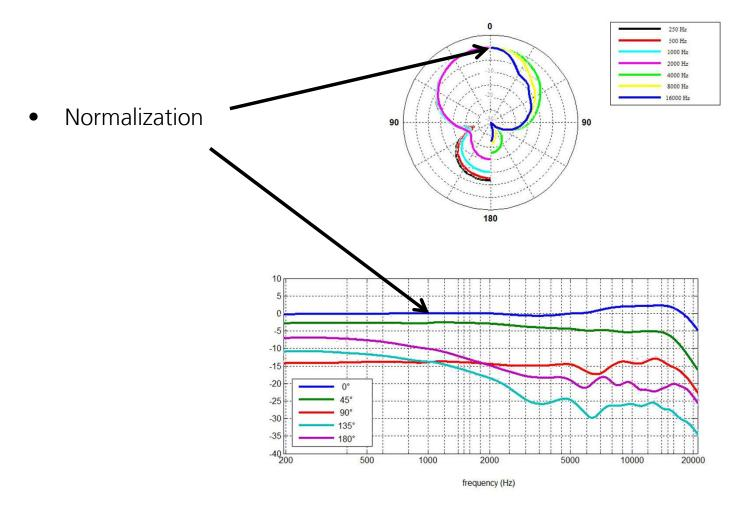
Distance factor

Polar diagram etc.

Diffuse field

Interference tube

Polar pattern vs. directional frequency response curves





Directivity

Why?

Front to somewhere else ratios

Distance factor

Polar diagram etc.

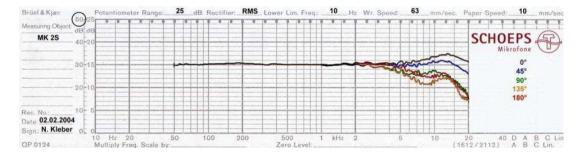
Diffuse field

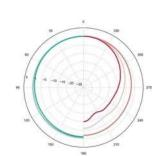
Interference tube

• Off-axis:

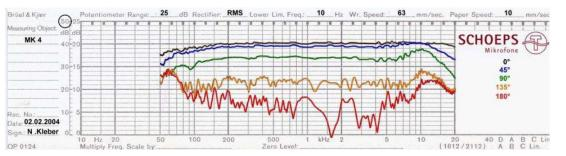


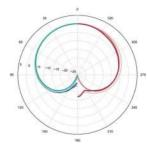




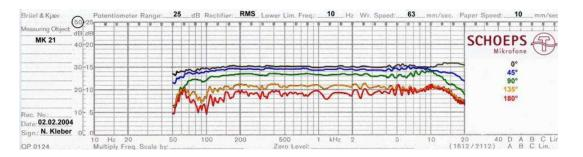


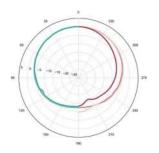












Directivity

Why?

Front to somewhere else ratios

Distance factor

Polar diagram etc.

Diffuse field

Interference tube

Cardioid at 0°, 90°, 180°

Microphone 1

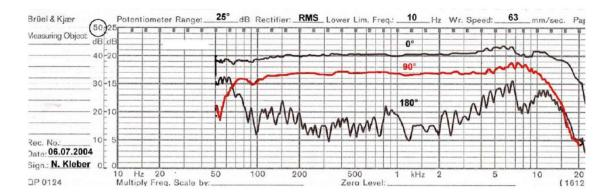


Abb. 13: Freifeld Frequenzgänge Mikrofon 1

Microphone 2

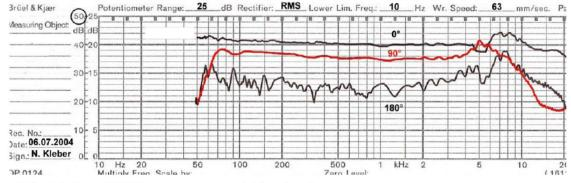


Abb. 14: Freifeld Frequenzgänge Mikrofon 2



Directivity

Why

Front to somewhere else ratios

Distance factor

Polar diagram etc.

Diffuse field

Interference tube

Diffuse Field





- Omni



- Wide Cardioid



- Cardioid



- Supercardioid



- Figure-8



- Shotgun



- "Super"-shotgun





- (Half) Supercardioid on boundary layer



Directivity

Why?

Front to somewhere else ratios

Distance factor

Polar diagram etc.

Diffuse field

Interference tube

• Diffuse field-frequency response

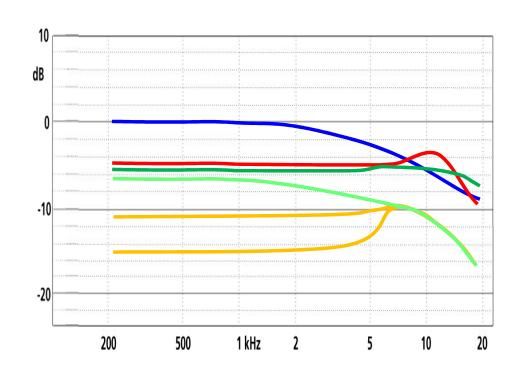
Omni MK 2

Cardioid MK 4

Supercardioid MK 41

Shotgun CMIT 5

Shotgun 2nd order SuperCMIT





Directivity

Why

Front to somewhere else ratios

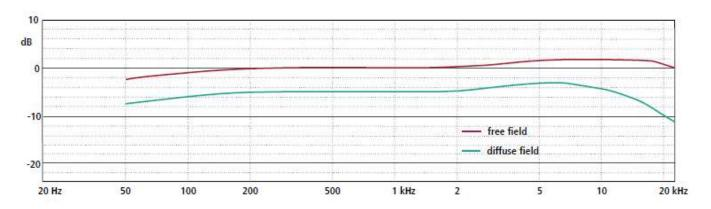
Distance factor

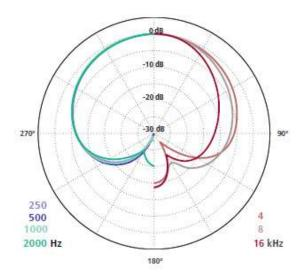
Polar diagram etc.

Diffuse field

Interference tube

Diffuse field-frequency response (Cardioid V4)







Directivity

Why

Front to somewhere else ratios

Distance factor

Polar diagram etc.

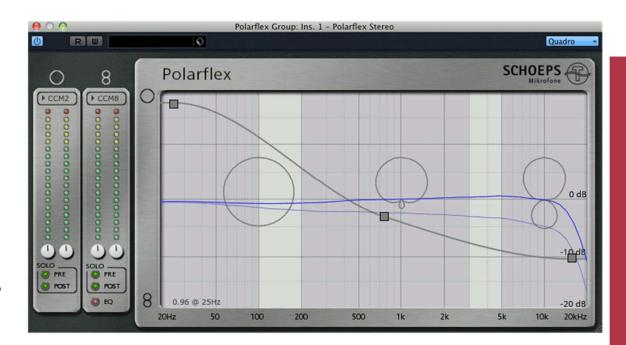
Diffuse field

Interference tube

Variable Diffuse field

e.g. Polarflex technique

- Mix Omni and Fig-8 in three frequency bands
- Variation of the diffuse field response





Directivity

Why?

Front to somewhere else ratios

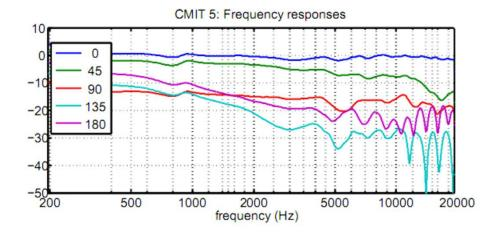
Distance factor

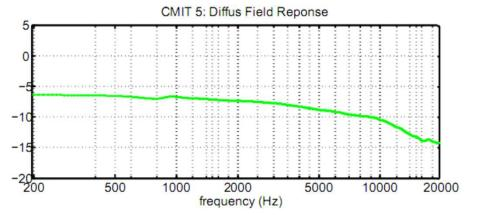
Polar diagram etc.

Diffuse field

Interference tube

Shotgun / Interference tube







Directivity

Why:

Front to somewhere else ratios

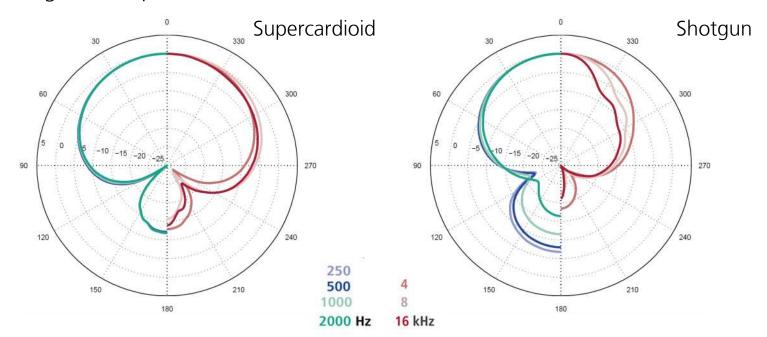
Distance factor

Polar diagram etc.

Diffuse field

Interference tube

Shotgun or Supercardioid?





Directivity

Why?

Front to somewhere else ratios

Distance factor

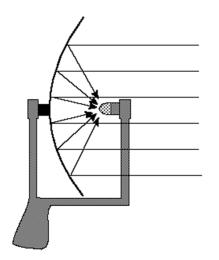
Polar diagram etc.

Diffuse field

Interference tube

Parabolic mirror







Directivity

Why?

Front to somewhere else ratios

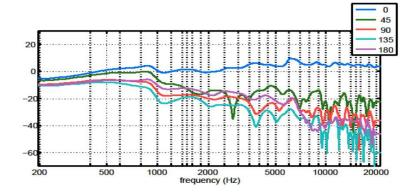
Distance factor

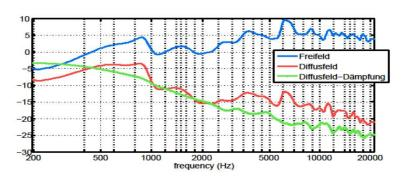
Polar diagram etc.

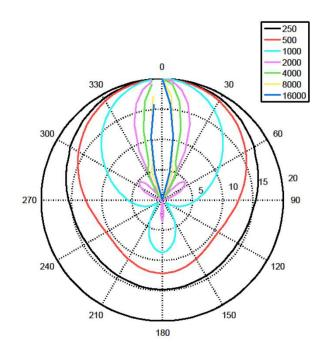
Diffuse field

Interference tube

Parabolic mirror









Directivity

Why?

Front to somewhere else ratios

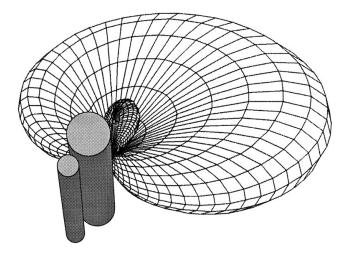
Distance factor

Polar diagram etc.

Diffuse field

Interference tube

Line array (KEM)









Directivity

Why?

Front to somewhere else ratios

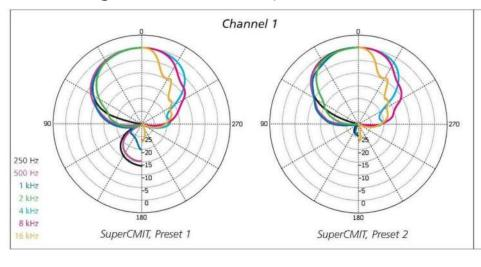
Distance factor


Polar diagram etc.

Diffuse field

Interference tube

• Shotgun 2nd order (SuperCMIT)







Directivity

Why?

Front to somewhere else ratios

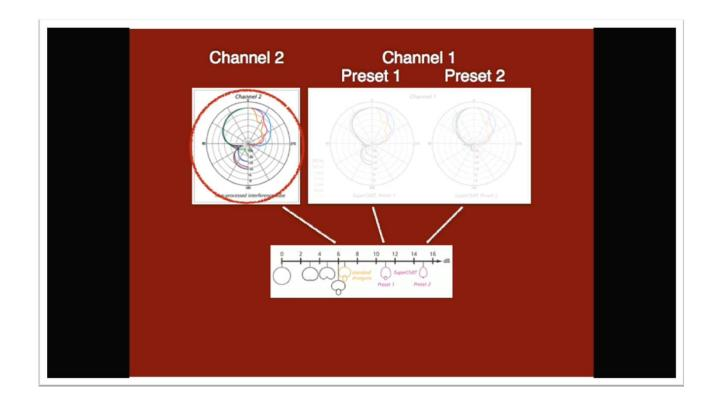
Distance factor

Polar diagram etc.

Diffuse field

Interference tube

Shotgun 2nd order (SuperCMIT)





Directivity

Why

Front to somewhere else ratios

Distance factor

Polar diagram etc.

Diffuse field

Interference tube

Thank you for your attention!

wittek@schoeps.de

Helmut Wittek



Directivity

Why?

Front to somewhere else ratios

Distance factor

Polar diagram etc.

Diffuse field

Interference tube